# Effects of Snow Thickness on Soil Cultivable Physiological Bacterial Groups in Late Soil-thawing Period in an Alpine Forest on the Eastern Tibetan Plateau of China

# Chunping Huang<sup>1,2</sup>, Fuzhong Wu<sup>1</sup>, Jian Zhang<sup>1\*</sup>, Wanqin Yang<sup>1</sup> and Bo Tan<sup>1</sup>

<sup>1</sup>Key Laboratory of Ecological Forestry Engineering of Sichuan Province, Institute of Ecological Forestry, Sichuan Agricultural University, Wenjiang, Sichuan, China. <sup>2</sup>College of life sciences, Sichuan Normal University, Chengdu, Sichuan, China.

(Received: 02 September 2014; accepted: 31 October 2014)

The ongoing climate change plays an important role in changing snow pattern and its related ecological processes in alpine biomes. There are obvious natural snow patches with different snow thickness in the alpine forest at late freezing-thawing period between winter and growing season. These snow patches can have strong effects on soil microbial community structure and microbial activity by affecting soil temperature and humidity, but little information has been available on. Therefore, the effects of snow thickness on the characteristics of cultivable bacteria and bacterial physiological groups in the soil organic layer were studied in an alpine Abies faxoniana primary forest. The traditional plate culture method and the most probable number method were used to determine the numbers of specific microbial physiological groups, including ammonifying bacteria, denitrifying bacteria, nitrifying bacteria, aerobic cellulose decomposing bacteria, and anaerobic cellulose decomposing bacteria. The results indicated that snow thickness significantly influenced the numbers of bacteria and its physiological groups in the organic layer, although different bacterial physiological groups showed various responses to snow cover in different soil layers. Compared with others, ammonifying bacteria, nitrifying bacteria and anaerobic cellulose decomposing bacteria exhibited the higher number under the thickest snow patch than other snow patches. The number of denitrifying bacteria showed a decrease tendency with the increase of snow thickness, but few differences were observed in the number aerobic cellulose decomposing bacteria under different snow patches with different thickness. In addition, the numbers of bacterial physiological groups at the later freezing-thawing period in this alpine forest showed the order as: ammonifying bacteria> denitrifying bacteria > nitrifying bacteria > aerobic cellulose decomposing bacteria > anaerobic cellulose decomposing bacteria. The results here suggest that nitrogen cycling driven by ammonifying bacteria, denitrifying bacteria and nitrifying bacteria would be more sensitive to snow cover change compared with C cycling driven by cellulose decomposing bacteria in the scenario of climate change.

> Key words: Snow cover, Soil organic layer, Cultivable bacteria, Bacterial physiological groups, Alpine forest.

Microorganisms not only play their roles as soil engineer and as driving force in accumulation of soil organic matter and the mineralization processes, but also act as a sensitive bio-indicator to environmental change (Li *et al.*  2011; Eugene 2011). As the direct embodiment of microbial activity in soil, the number of cultivable microorganisms can provide direct and reliable evidences for the change of soil environment, and can be one of the key indicators of physiological potential assessment of soil microorganisms (Feng *et al.* 2011; Yang *et al.* 2012a). Snow distribution is one of the most important variables controlling ecosystem properties such as soil temperature and

<sup>\*</sup> To whom all correspondence should be addressed. E-mail: sicauzhangjian@163.com

moisture in seasonal freezing-thawing cycle (Rixen et al. 2004), and then profoundly influences soil microbial activity and community structure (Zhang et al. 2010; Andreas et al. 2013; Wang et al. 2013). Snow often melts with the increase of temperature in late soil-thawing season, and many researches documented that obvious snow patches with different thickness could be observed due to the effects of meteorological conditions, topography and vegetation (Colbeck 1983; Pomeroy et al. 1997). The heterogeneous snow patches can redistribute the available resources including light, heat, water and nutrients in the ecosystem, and then directly or indirectly affect soil microbial community structure, the related ecological processes (Lipson et al. 2002; Schadt et al. 2003). However, few attentions have been paid to the effects of snow thickness on soil microorganisms in the transition period between winter and spring.

Ammonifying microbes, denitrifying microbes, nitrifying microbes, aerobic cellulose decomposing microbes and anaerobic cellulose decomposing microbes, are involved in the numerous key processes, such as nitrogen mineralization, nutrient cycling and carbon fluxes (Kennedy and Smith 1995; Groffman et al. 1996, 2001; Qi et al. 2010; Jefferies et al. 2010; Liu et al. 2010b). Snow patches with different snow thickness in the late freezing-thawing season could regulate these important microbes. Moreover, snow cover is shrinking in many high altitude/latitude regions in the scenario of ongoing global warming (Ding and Qin 2009; Tan et al. 2014), which would affect the soil microbial community structure and the related soil ecological processes. However, these processes are still unclear.

The subalpine/alpine forest of western Sichuan, sensitive to climate change, is the second biggest forest in China, which locates on the eastern Tibetan Plateau and plays an important role in regulating regional climate, conserving water and soil, and nursing biodiversity (Feng *et al.* 2006; Liu *et al.* 2010a; Tan *et al.*2011). There were obvious seasonal freeze-thaw cycles and snow patches formed with different thickness during the alternating process of seasonal snow cover and melt in this region (Wu *et al.* 2010; Tan *et al.*2011; He *et al.* 2013). The previous studies mainly focused on soil enzyme under seasonal snow cover, soil microbial biomass carbon and nitrogen and soil fauna communities during soil thawing period (Yang *et al.* 2012a; Yang *et al.* 2012b; Tan *et al.* 2011;Tan *et al.* 2012), but the effects of snow patches with different thickness on soil microorganism and its physiological groups in soil organic layer has not been understood. This lacking knowledge would limit the understanding in the transition of soil ecological processes from non-growing season to growing season in the scenario of the climate change. Therefore, the objective here was aimed to reveal the changes of the cultivable bacteria and bacterial physiological groups as affected by snow patches with different thickness in late soil-thawing period

## MATERIALS AND METHODS

The study region, attention for years (Wu et al. 2010; Yang et al. 2012a; He et al. 2013), is located in the Bipenggou Nature Reserve (E102°532 -102°572, N31°142-31°192; 2458-4619 m above sea level), Li County, western China, which is the transition zone of the Qinghai-Tibet Plateau and the Sichuan basin. The mean annual temperature ranges from 2 to 4 °C, with maximum and minimum temperatures of 23 and -18 °C, respectively. The annual precipitation is approximately 850 mm. The snow cover season is from November to April of the following year. The main forest vegetation is called as fir (Abies faxoniana) primary forest. Fir, birch (Betula albo-sinensis), larch (Larix mastersiana) and cypress (Sabina saltuaria) are representative forest canopy species. The understory plants are dominated by Festuca ovin, Rhododendron delavayi, Carex spp., Cystopteris montana and Berberis sargentiana (Wu et al. 2010). The seasonal soil freezing-thawing period is observed begin in early November after the first snow fall and the soil remains frozen for 5 to 6 months. Markedly different thickness of natural snow patches come into being during this period (He et al. 2013). Soil physicochemical properties have been researched with a detailed study by our team (Yang et al. 2012a).

Based on the previous research on the dynamic monitoring results of soil temperature in the study region (Yang *et al.* 2012a; He *et al.* 2013), five snow packs with different snow thickness (none snow cover: NS; thinner snow cover: TS; middle thick snow cover: MS; thicker snow cover:

CS; thickest snow cover: HS) were selected according to the distribution pattern of snow (He *et al.* 2013) in the forest on April 25, 2013 in late soil-thawing period. Under each snow pack three replicates soils were sampled from the litter layer (LL), the semi decomposed layer (FL) and the humus layer (HL), respectively, according to Papamichos (1990) and Yang *et al.* (2007).

The traditional plate culture method and the most probable number method were used to determine the numbers of specific microbial physiological groups (Dinamarca et al. 2007; Vicky et al. 2010; Xu et al. 2012). The determination results indicated in the way of colony forming unit per gram dry soil (CFU g<sup>-1</sup>). The quantity of bacteria, ammonifying bacteria and aerobic cellulose decomposing bacteria were determined by plate counting method (Xu and Zheng 1986; Lu 1990; Zhao and He 2002; Xu et al. 2012). At the same time, the quantity of nitrifying bacteria, denitrifying bacteria and anaerobic cellulose decomposing bacteria were determined by most probable number (MPN) method (Xu and Zheng 1986; Lu 1990; Zhao and He 2002; Lin 2010; Xu et al. 2012). The experiment followed a completely randomized design, with three replications. Statistical analyses were performed using SPSS software package (Standard released version 19.0 for Windows, SPSS Inc., IL. USA). The results were analyzed via oneway ANOVA (Analysis of variance), showing the significance of the difference of the effects of snow patches on cultivable bacteria and bacterial physiological groups. Changes with P<0.05 were regarded as statistically significant.

#### RESULTS

Snow thickness significantly influenced the number of cultivable bacteria in the litter layer and the semi decomposed litter layer in this forest (P<0.01) (Tab.1). The number of cultivable bacteria in the litter layer increased with the increase of snow thickness, but no significant difference among snow patches with different thickness (Fig.1). In contrast, the number of cultivable bacteria in the semi decomposed litter layer decreased with the increase of snow thickness. In this layer, the numbers of cultivable bacteria were relatively high both under the thinner snow cover and the thicker snow cover, having no significant difference, and the same as in the humified layer. In addition, the number of cultivable bacteria was higher in the humified layer compared with the other two soil layers under the same snow patches.

Snow thickness significantly influenced ammonifying bacteria regardless of soil layers in the forest (P<0.01), and significantly influenced denitrifying bacteria and nitrifying bacteria in the litter layer (P<0.01) (Tab.1). The higher number of ammonifying bacteria was noted both under the thicker snow cover and the thickest snow cover, while the number of nitrifying bacteria decreased from no snow cover to middle thick snow cover to thickest snow cover (Fig. 2). Meanwhile, the number of denitrifying bacteria in each layer decreased as snow thickness increased and this decreasing trend enhanced gradually from the humified layer to the litter layer.

	The soil organic layer		
	LL	FL	HL
Bacteria number	14.92**	15.636**	2.95
Ammonifying bacteria number	10.71**	12.49**	27.99**
Nitro bacteria number	12.52**	1.16	2.41
Denitrifying bacteria number	18.47**	2.10	1.26
Aerobic cellulose decomposing bacteria number	0.37	0.43	1.37
Anaerobic cellulose decomposing bacteria number * : <i>P</i> <0.05 **: <i>P</i> <0.001, n=3	1.71	6.14**	4.48*

 Table 1. F values in statistics analysis of snow thickness to the numbers of bacteria and its physiological groups in different soil organic layers in an alpine forest

Snow thickness did not significantly affect aerobic and anaerobic cellulose decomposing bacteria in the organic layer in alpine forest, but had significant influence on anaerobic cellulose decomposing bacteria in the semi decomposed litter layer and the humified layer (Tab.1). The number of aerobic cellulose decomposing bacteria had no significant change

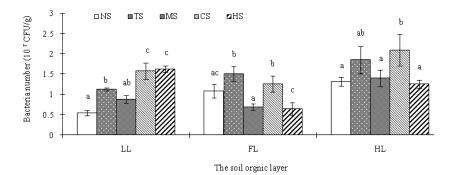
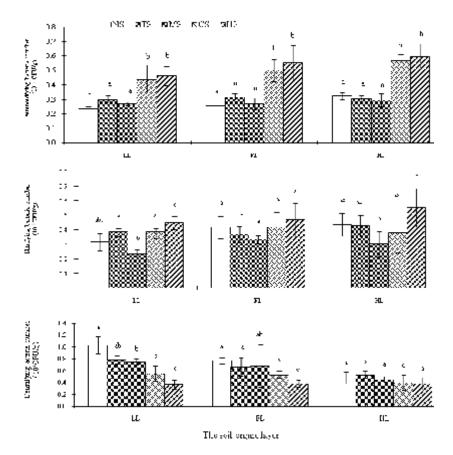


Fig. 1. The cultivable bacteria number in the soil organic layer covered by different snow thickness (mean±SD)

NS: none snow cover; TS: the thinner snow cover; MS: the middle thick snow cover; CS: the thicker snow cover; HS: the thickest snow cover; LL: the litter layer; FL: the semi decomposed layer; HL: the humified layer, Different letters meant significant difference within the snow of the same soil layer at 0.05 level. The same below



**Fig. 2.** The numbers of ammonifying bacteria, nitrifying bacteria and denitrifying bacteria in the organic layer covered by different snow thickness (mean±SD)

as snow increased in the 3 soil layers, but it had an increasing trend in the litter layer and a decreasing trend in the semi decomposed litter layer and the humified layer with the increase of snow thickness (Fig.3). On the other hand, anaerobic cellulose decomposing bacteria in the 3 layers increased with the increase of snow thickness, and this increasing trend was especially obvious. The relative number of each functional bacterium was obvious difference in soil original layer under different snow thickness (Fig.4). Ammonifying bacteria was the most abundant of physiological group, which accounted for 62.70%~84.36% in the litter layer, 67.46%~86.11% in the semi decomposed litter layer and 77.19%~87.49% in the humified layer, respectively,

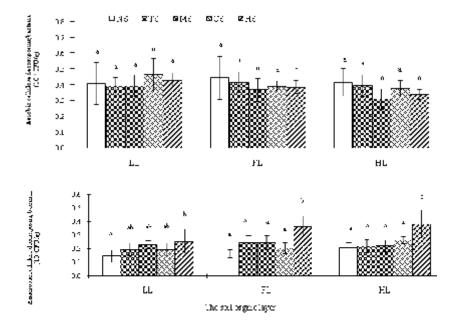


Fig. 3. The aerobic cellulose decomposing bacteria and anaerobic cellulose decomposing bacteria number in the organic layer covered by different snow thickness (mean±SD)

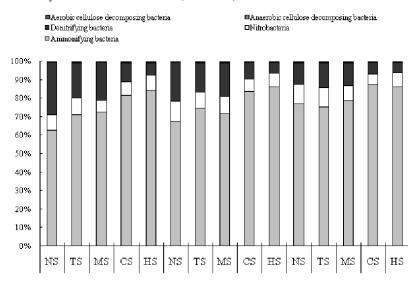


Fig. 4. The ratios among different soil bacteria number of physiological groups in the soil organic layer covered by different snow thickness

and its proportion increased with the increase of snow thickness in each layer. Denitrifying bacteria accounted for 27.69%~6.68% in the litter layer, 11.00%~7.26% in the semi decomposed litter layer and 10.29%~7.89% in the humified layer, respectively, and its proportion decreased as snow thickness increased in each layer. In addition, nitrifying bacteria and two kinds of cellulose decomposing bacteria (less than 1%) were few in number but stable in proportion.

#### DISCUSSION

The ongoing global warming is changing the seasonal snow patches and the associated soil temperature in alpine region and which would surely affect the soil microbial community and the soil processes (Jefferies et al. 2010). The similar results were got in our study, which indicated that snow thickness significantly influenced the numbers of cultivable bacteria and its physiological groups in the organic layer, although these groups showed various responses to snow thickness in different soil layers. Many previous studies have assumed that there were no further changes in the microbial community after soil completely frozen in the winter (Sulkava and Huhta et al. 2003; Edwards et al. 2007; Henry 2007). However, many recent results (Schmidt et al. 2009; Liu et al. 2010a; Wang et al. 2012) showed that there were a considerable amount of microbial groups, which showed certain physiological activity after soil completely frozen. The results here also showed many changes in the number of cultivable bacteria and its physiological groups with the changes of snow thickness at the later freezing-thawing season. In all microbes studied, cultivable bacteria, ammonifying bacteria, nitrifying bacteria and anaerobic cellulose decomposing bacteria exhibited the higher number under the thickest snow patches than under the other snow patches. The number of denitrifying bacteria showed a decrease tendency with the increase of snow thickness, but aerobic cellulose decomposing bacteria was less affected by snow patches. Moreover, the results also implied that nitrogen cycle was likely to be affected by pattern changes of snow patches relative to the carbon cycle associated with cellulose.

Bacteria are usually far more dominant than the other microorganisms in the soil, which can transform organic matter into CO<sub>2</sub>, biomass, thermo-energy (heat) and humus-like end-product (Jefferies et al. 2010; Zhang et al. 2010). In agreement with many other studies that snow cover can maintain a stable microenvironment that protects decomposer communities and insulates soil organisms from extremely adverse environments (Massman et al. 1995; Cline 1995; Lipon et al. 2000; He et al. 2013). What's more, athermic effect of snow patches kept microorganisms a relatively high number, which was further proved as follows. On the one hand, the cultivable bacteria were influenced by snow patches more significantly in the semi decomposed layer and the litter layer than in the humus layer. On the other hand, the number of cultivable bacteria increased as snow thickness increased in the litter layer while fluctuated in the semi decomposed layer and the humified layer. This might be related to harm-avoiding of biology, soil environment and the physic-chemical properties of the two layers.

Seasonal snow patches had profound influence on soil temperature and moisture, which could make the physical structure of litter destroyed directly because soil freezing during snow cover period, and which could make the microbial substrate availability reduced because of freezing events (Groffman et al. 2001; Liu et al. 2010b). Accordingly, there were several obvious differences among the key physiological groups in soil organic layer. For one thing, the number and structure of groups related to carbon cycle was affected relatively small by the snow thickness, leading to the slow decomposition of animal and plant residues in soil and the weakening cycle of nutrient elements and energy flow. Then the carbon cycle process would be influenced deeply. For another, absolute predominance of physiological groups associated with nitrogen cycle showed that snow cover accelerated the mineralization of soil N and increased the NO3-N content during seasonal freezing-thawing period in alpine forest and the cold season might be a critical period for N dynamics (Liu et al. 2012). Obviously, there was a positive correlation between the nitrogen mineralization rate and temperature changes caused by snow

thickness (Wang et al. 2010). Further, seasonal snow patches had effects on these groups also by influencing the soil pH and redox potential (Edwards et al. 2007). It was because of acid soil in study region (Groffman et al. 1996; Teepe et al. 2001; Aanderud et al. 2008) that the numbers of the nitrifying and denitrifying bacteria were less than that of ammonifying bacteria. The oxygen partial pressure, one of the limiting factors to microbial growth, played a large restrictive role in denitrifying group (Groffman et al. 1996; Lu 1999), so that there was a sharp drop in the number of denitrifying bacteria in superficial layer as snow thickness increased. All the results illustrated that microorganisms were affected more significantly in the litter layer or the semi decomposed litter layer than in the relatively stable humus layer. Besides, the results did not show a linear relationship between microbial population and snow thickness (As mentioned previously, the number of nitrifying bacteria decreased from no snow cover to middle thick snow cover and increased from middle thick snow cover to thickest snow cover.), which was related to non-linear relationship between the snow thickness and the most factors influencing the number and distribution of microorganisms.

In conclusion, snow thickness significantly influenced the numbers and structure of bacteria and its physiological groups in the organic layer in alpine forest at latter freezingthawing season and all groups had different responses to the changes of temperature and humidity caused by snow thickness. In general, the numbers of bacterial physiological groups at the later freezing-thawing season in the alpine forest showed the order as: ammonifying bacteria> denitrifying bacteria > nitrifying bacteria > aerobic cellulose decomposing bacteria > anaerobic cellulose decomposing bacteria. In a changing climate, the results of our study had important implications for microbial communities and ecology processes associated in alpine forest soils.

### ACKNOWLEGEDMENTS

The study was supported by research grants from the National Natural Science Foundation of China (No. 31170423, 31200474 and 31270498), National Key Technologies Rand D Program of China (No. 2011BAC09B05), Cultivation Program of Sichuan Youth Sci-tech Foundation (2012JQ0008 and 2012JQ0059), and Ph.D. Programs Foundation of Ministry of Education of China (20105103110002).

#### REFERENCES

- 1. Aanderud Z.T., Shuldman M.I., Drenovsky R.E., Richards J.H. Shrub-interspace dynamics alter relationships between microbial community composition and belowground ecosystem characteristics. *Soil Biology and Biochemistry*. 2008; **40**(9): 2206-16.
- Andreas S., Robert J., Sabine S. Effects of snowcover on annual and seasonal soil respiration from a temperate mountain forest soil. *Geophysical Research Abstracts*. 2013; 15: 14103.
- Cline D. Snow surface energy exchanges and snowmelt at a continental alpine site. In:Biogeochemistry of Seasonally Snow-Covered Catchments.(Tonnessen K A, Williams M W, Tranter M. ed). Wallingford: International Association for Hydrological Sciences Press. 1995; pp 157-66.
- Colbeck S.C. Theory of metamorphism of dry snow. *Journal Geophys Res*. 1983; 88(09): 5475-82.
- Dinamarca M.A., Francisco c.b., Ximena F., Michael S. Analysis of s-triazine-degrading microbial communities in soils using mostprobable-number enumeration and tetrazoliumsalt detection. *International Microbiology*. 2007; 10: 209-15.
- Ding Y.J. and Qin D.H. Cryosphere change and global warming: impact and challenges in China. *China Basic Science*. 2009; **11**(3): 4-10 (in Chinese).
- Edwards K.A., McCulloch J., Peter K.G., Jefferies R.L. Soil microbial and nutrient dynamics in a wet Arctic sedge meadow in late winter and early spring. *Soil Biology and Biochemistry*.2006; **38**(9): 2843-51.
- 8. Edwards A.C., Scalenghe R., Freppaz M. Changes in the seasonal snow cover of alpine regions and its effect on soil process: A review. *Quaternary International*. 2007; **162**: 172-81.
- Eugene L.M. Microorganisms and their roles in fundamental biogeochemical cycles. *Current Opinion in Biotechnology*. 2011; 22(3): 456-64.
- Feng W., Guan T., Wang X.Y., Zhu Y.J., Guo T.C. Effects of combined application of biogas slurry and chemical fertilizer on winter wheat rhizosphere soil microorganisms and enzyme

activities. *Chinese Journal of Applied Ecology*. 2005; **22**(4): 1007-12 (in Chinese).

- Feng R.F., Yang W.Q., Zhang J. Review on biochemical property in forest soil organic layer and its responses to climate change. *Chinese Journal of Applied and Environmental Biology*. 2006; **12** (5): 734-9.
- 12. Groffman P.M., Eagan P., Sullivan W.M., Lemunyon J.L. Grass species and soil type affects on microbial biomass and activity. *Plant and Soil*. 1996;**183**: 61-7.
- Groffman P.M., Driscoll C.T., Fahey T. J., Hardy J.P., Fitzhugh R.D., Tierney G.L. Effects of mild winter freezing on soil nitrogen and carbon dynamics in northern hardwood forest. *Biogeochemistry*. 2001; 56: 191-13.
- He W., Wu F.Z., Yang W.Q., Wu Q.Q., He M., Zhao Y.Y. Effect of snow patches on leaf litter mass loss of two shrubs in an alpine forest. *Chinese Journal of Plant Ecology*. 2013; 37(4):306-16 (in Chinese).
- Jefferies R.L., Walker N.A., Edwards K.A., Dainty J. Is the decline of soil microbial biomass in late winter coupled to changes in the physical state of cold soils? *Soil Biology and Biochemistry*. 2010; 42: 129-35.
- Kennedy A.C., Smith K.L. Soil microbial diversity and the sustainability of agricultural soils. *Plant and Soil*. 1995; 170: 75-6.
- Li N., Wang G.X., Gao Y.H., Wang J.F. Warming effects on plant growth, soil nutrients, microbial biomass and soil enzymes activities of two alpine meadows in Tibetan Plateau. *Polish Journal of Ecology*. 2001; 59(1): 25-35.
- Lin X.G. (ed): Principles and Methods of Soil Microbiology Research. Beijing: Higher Education Press. 2010; pp 32-72 (in Chinese).
- Lipson A.D., Schmidt K.S., Monson K.R. Carbon availability and temperature control the post-snowmelt baseline in alpine soil microbial biomass. *Soil Biology and Biochemistry*. 2000; 32: 441-8.
- Lipson A.D., Schadt C.W., Schmidt S.K. Changes in soil microbial community structure and function in an alpine dry meadow following spring snow melt. *Microbial Ecology*. 2002; 43(3): 307-14.
- Liu L., Wu F.Z., Yang W.Q., Wang A., Tan B., Yu S. Soil bacterial diversity in the subalpine/ alpine forests of western Sichuan at the early stage of freeze-thaw season. *Acta Ecologica Sinica*. 2010a; **30**(20): 5687-94 (in Chinese).
- 22. Liu L., Wu Y., Wu N., Xu J., Mao Y., Luo P., Zhang L. Effects of freezing and freeze-thaw cycles on soil microbial biomass and nutrient dynamics under different snow gradients in an

alpine meadow. *Polish Journal of Ecology*. 2010b; **58**(4): 733-44.

- Liu J.L., Wu F.Z., Yang W.Q., Shi P.L., Wang A., Yang Y.L., Wu Z.C. Characteristics of soil net nitrogen mineralization in subalpine/alpine forests of west Sichuan, Southwest China during seasonal freeze-thaw period. *Chinese Journal* of Applied Ecology. 2012; 23(3): 610-6 (in Chinese).
- 24. Lu R.K. (ed): Soil and Agro-chemical Analysis Methods. Beijing: China Agricultural Science and Technology Press. 1999. pp 296-338 (in Chinese).
- Massman W., Sommerfeld R., Zeller K. CO<sub>2</sub> flux through a Wyoming seasonal snow pack: Diffusion and pressure pumping effects. In: *Biogeochemistry of Seasonally Snow-Covered Catchments.* (Tonnessen K.A., Williams M.W, Tranter M. ed). Wallingford: International Association for Hydrological Sciences Press. 1995; pp 71-80.
- Papamichos N. (ed): Forest soils. Greece: Aristotle University of Thessaloniki.1990; pp 414.
- 27. Pomeroy J.W., Marsh P, Gray D.M. Application of a distributed blowing snow model to the Arctic. *Hydrol Processes*. 1997; **11**: 1451-64.
- Qi Z.M., Wang K.Y., Zhang Y.B. Quantitative property of different soil bacterial physiological groups in subalpine timberline ecotone and adjacent vegetations in western Sichuan. *Scientia Silvae Sinicae*. 2010; **46**(2): 12-8 (in Chinese).
- 29. Rixen C., Haeberli W., Stoeckli V. Ground temperatures under ski pistes with artificial and natural snow. *Arct.Antarct.Alp.Res.* 2004; **36**: 419-27.
- Schadt C.W., Martin A.P., Lipson D.A., Schmidt S.K. Seasonal dynamics of previously unknown fungal lineages in tundra soils. *Science*. 2003; 301(5638): 1359-61.
- Schmidt S.K., Nemergut D.R., Miller A.E., Freeman K.R., King A.J., Seimon A. Microbial activity and diversity during extreme freezethaw cycles in periglacial soils, 5400 m elevation, Cordillera Vilcanota, Perú. *Extremophiles*. 2009; 13(5): 807-16.
- 32. Sulkava P., Huhta V. Effects of hard frost and freeze-thaw cycles on decomposer communities and N mineralization in boreal forest soil. *Applied Soil Ecology*. 2003; **22**(3): 225-39.
- 33. Tan B., Wu F.Z., Yang W.Q., Yu S., Yang Y.L., Wang A. Soil hydrolase characteristics in late soil-thawing period in subalpine /alpine forests of west Sichuan. *Chinese Journal of Applied Ecology*. 2011; 22(5): 1162-8 (in Chinese).
- 34. Tan B., Wu F.Z., Yang W.Q., Wang A., Yang Y.L.

Soil fauna community dynamics during soil thawing period in the sub alpine and alpine forests of western China. *Polish Journal of Ecology*. 2012; **60**(4): 750-66.

- 35. Tan B., Wu F.Z., Yang W.Q., He X.H. Snow removal alters soil microbial biomass and enzyme activity in a Tibetan alpine forest. *Applied Soil Ecology*. 2014; **76**: 34-41.
- Teepe R., Brumme R., Beese F. Nitrous oxide emissions from soil during freezing and thawing periods. *Soil Biology and Biochemistry*. 2001; 33:1269-75.
- Vicky J., Liesbeth J., Pieternel L., Andreja R., Mieke U. Alternative microbial methods: An overview and selection criteria. *Food Microbiology*. 2010; 27(6): 710-30.
- Wang A., Zhang J., Yang W.Q., Wu F.Z., Liu L., Tan B. Bacterial diversity inorganic soil layers of subalpine and alpine forests at the end of freeze-thaw periods. *Journal of Beijing Forest University*. 2007; **32**(4): 144-50 (in Chinese).
- Wang T, Peng S.S., Lin X, Chang J.F. Declining snow cover may affect spring phonological trend on the Tibetan Plateau. *PNAS*. 2013; **110**(30): 2854-5.
- Wu F.Z., Yang W.Q., Zhang J., Deng R.J. Litter decomposition in two subalpine forests during the freeze-thaw season. *Acta Oecologica Sinica*. 2010; **36**:135-40.
- Xu G.H., Zheng H.Y. (ed): Manual of Analytical Methods for Soil Microorganisms. Beijing: China Agricultural Press. 1986; pp 113-6 (in

Chinese).

- Xu D.L., Zhang C.Y., Qu S.M., Ma X., Gao M.X. Characterization of microorganisms in the soils with sewage irrigations. *African Journal of Microbiology Research*. 2012; 6(44): 7168-75.
- Yang W.Q., Deng R.J., Zhang J. Forest litter decomposition and its responses to global climate change. *Chinese Journal of Applied Ecology*. 2007; 18(12): 2889-95 (in Chinese).
- 44. Yang Y.L., Wu F.Z., He Z.H., Xu Z. F., Liu Y, Yang W.Q., Tan Bo. Effects of snow pack removal on soil microbial biomass carbon and nitrogen and the number of soil culturable microorganisms during wintertime in alpine *Abies faxoniana* forest of western Sichuan, Southwest China. *Chinese Journal of Applied Ecology*. 2012a; 23(7): 1809-16 (in Chinese).
- 45. Yang Y.L., Wu F.Z., Yang W.Q., Tan B., Xu Z.F., Liu Y., Kang L.N. Effects of snow pack removal on soil hydrolase enzyme activities in an alpine *Abies faxoniana* forest of western Sichuan. *Acta Ecologica Sinica*. 2012b; **32**(22): 7045-52 (in Chinese).
- Zhao B., He S.J. (ed): Microbiology Experiment. Beijing: Science Press. 2002; pp 258-9 (in Chinese).
- Zhang X.L., Zhou Z.M., Liu J.L. Melting of seasonal snow cover and its influence on soil temperature conditions of shallow layer. *Transactions of the Chinese Society of Agricultural Engineering*. 2010; 26(8): 91-5 (in Chinese).